

Control Transformer

UL1585, Class 2

T C T 4 0 - 0 2 E 0 7 A B

Description:

Triad control transformers come with tamper resistant shrouds for safety and a steel bracket welded to the bottom of the transformer for ease of mounting. This style comes with $\frac{1}{4}$ inch Quick Connects.

Electrical Specifications (@25C):

Maximum Power: 40VA Input: 240V, 50/60 Hz Output: 24V @ 1.67 Amps

Construction:

These transformers are designed with dual bobbin construction and insulated shrouds on the primary and secondary sides. Welded laminations have holes in each corner to allow direct mounting to a panel.

Safety:

Since these products are inherently energy limited, no secondary fusing is required. Triad Control Transformers are designed and manufactured to meet the following agency approvals:



Agency Files:

UL: File E65390, UL 1585, Class 2 , Component File E65390, Certified for Canada CSA: File 226495

Dimensions: (all dimensions in inches)

Corner holes in laminations: 0.16 Spacing between corner holes: 2.19 (horizontal) Spacing between corner holes: 1.75 (vertical) All other dimensions: see drawing


Unit Pack Boxed Weight: 1.5 lbs

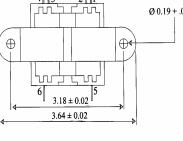
Pin Connections:

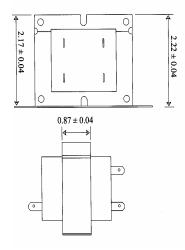
240V Primary: Pin 1 and Pin 4

Secondary: Pin 5 and Pin 6

*Upon printing, this document is considered "uncontrolled". Please contact Triad Magnetics ' website for the most current version.







web: www.TriadMagnetics.com	22520B Temescal Canyon Road	Release Date: August 27, 2004
Phone 951-277-0757	Corona ,California	Revision: A
Fax 951-277-2757	92883	